

Nine Months 2008 Results Presentation November, 2008

## **Disclaimer – Forward Looking Statements**

#### FORWARD LOOKING STATEMENTS

This document contains forward-looking statements about the Bank.

Except for historical information, the matters discussed in this presentation are forward-looking statements that are subject to certain risks and uncertainties that could cause the actual results of operations, financial condition, liquidity, performance, prospects and opportunities to differ materially, including but not limited to the following: the uncertainty of the national economy; economic conditions generally and the banking sector specifically; competition from other banks; timing of financial statements; resources in audit and finance department; adequacy of internal controls the Bank's ability to take advantage of new technologies as well as to integrate new computer systems into its operations and to use these systems to enhance productivity.

Although the Bank believes the expectations reflected in such forward-looking statements are based on reasonable assumptions, it can give no assurance that its expectations will be attained. The forward-looking statements are made as of the date of this presentation, and we undertake no obligation to publicly update or revise any forward-looking statement, whether as a result of new information, future events or otherwise.

By attending this presentation, you agree to be bound by the foregoing limitations.

## Nine Months 2008 Results Presentation - Agenda

#### Hellenic Postbank History

#### Financial Review

Hellenic Postbank at a Glance

Income Statement Highlights

**Balance Sheet Highlights** 

Robust Recurring Revenue Growth

Containment of Costs (excluding the one-offs)

Asset Development in Banking Activities

Alternative Investments Portfolio – Decrease Strategy

CDO's Investments Sub-Portfolio - Decrease Strategy

Loan Portfolio Development

Deposit Base Remains Solid

Strong Asset Quality

Sufficient Capital Base (to fund future growth)

#### Main Operations Drivers Update

Expanding products - Palette

Unique Synergy with Hellenic Post

Human Recourses Update

New IT Systems

#### Hellenic Postbank Strategy

Targeting Growth and Profitability

Supporting Business Plan Realization

#### Share's Information

Stock Data

IPO Details

**Contacts** 

#### **Hellenic Postbank History**

- n Hellenic Postbank established in 1900 in Kreta, in the context of the Hellenic Post Office Organization.
- n It started its function in 1902 with a network of 26 branches.
- n In 1970 Hellenic Postbank became autonomous with the foundation of Greek Postals.
- n In 2002 it acquired a new corporate status and became a Societe Anonyme, under the law 3082/16.12.2002.
- n In 2005 the banking network consisted of 136 branches all over the Greece. The Bank's presence is additionally supported from Hellenic Post Office (ELTA) 820 branches cooperation, as an alternative network which assists selling activities, based on the well product range of the Bank.
- n In April 2006 it acquired a full banking license and since then Hellenic Postbank have been operating under the supervision of the Bank of Greece.
- n In June 2006, the Bank became an ASE listed company, through a public offer of 34,84% of the existing shares.
- n By the end of 2006 the alternative network of Hellenic Posts increased to 839 branches and the existing agreement expanded to lending products.
- n Hellenic Postbank now supports a full range product mix such as mortgages, personal loans, credit cards, mutual funds and almost all types of bank deposit / saving activities. The Banking corporation also includes treasury and asset management activities in its portfolio.
- Hellenic Postbank has initiated a new contemporary integrated banking system through which all daily operations are performed and controlled fully on line. At the same time, the Bank's number of ATMs is following an increasing trend, in an effort to facilitate daily transactions. By the end of 2007 the ATM's amounted 181 pieces, of witch 138 were placed at the Bank's network and the rest at the alternative network of Hellenic Post Office.
- n On July 11, 2007, the "Hellenic Republic", major shareholder of the Bank, proceeded in a successful sale of 28,173,354 common shares which consisted the 20% of the Bank's outstanding share capital via accelerated book building process to international and Greek qualified investors. The offering took place within the frameworks of State's gradual, privatization program.
- On December 20, 2007, Hellenic Postbank increased its share capital following the exercise of the stock option plan, by 1,366,212 common shares, at the issue price of 3.70 Euro.
- On March, 12 2008, the logo of the bank has changed from "Greek Postal Savings Bank" to "Hellenic Postbank", representing the new vision of the Bank "to establish the Hellenic Postbank as the large Bank that cares, protect and supports the citizens".

## Hellenic Postbank at a Glance

<del>G</del> nm	Dec-04	IFRS Dec-05	Dec-06	Dec-07	% growth '04-'05	% growth '05-'06	% growth '06-'07	IFRS Sep-07	Sep-08	% growth '07-'08
Loans	2.060,12	3.044,67	4.862,81	6.110,36	47,79%	59,72%	25,65%	5.882,84	6.565,45	11,60%
Total assets	10.912,67	11.564,59	12.309,13	13.182,36	5,97%	6,44%	7,09%	13.053,04	14.133,63	8,28%
Deposits and repos	9.275,03	9.953,84	10.725,96	11.155,69	7,32%	7,76%	4,01%	11.148,78	10.834,28	(2,82%)
Shareholders' equity	1.167,46	864,93	868,88	746,44	(25,91%)	0,46%	(14,09%)	770,69	625,94	(18,78%)
Net Interest Income (NII)	241,66	242,28	253,57	294,37	0,26%	4,66%	16,09%	215,42	236,17	9,63%
Total operating income	256,82	296,38	412,12	293,45	15,40%	39,05%	(28,79%)	254,09	187,60	(26,17%)
Income (before tax)	171,41	149,89	185,44	50,25	(12,55%)	23,72%	(72,90%)	83,95	2,00	(97,61%)
Net Income (after tax)	131,87	122,55	137,17	43,45	(7,07%)	11,93%	(68,33%)	73,75	0,40	(99,46%)
*Net Income (after tax) Adjusted	-	-	153,14	-	-	24,96%	-	-	-	-
Financial Ratios										
Loans / Deposits	22,21%	30,59%	45,34%	54,77%				52,77%	60,60%	
Capital adequacy	21,50%	13,09%	11,23%	9,89%				9,87%	8,53%	approximately
NII / Total Assets	2,21%	2,10%	2,06%	2,23%				2,20%	2,23%	
NII / Total Operating Income	94,10%	81,75%	60,76%	100,31%				84,78%	125,89%	
NPL/ Gross Loans	0,14%	0,22%	0,46%	0,65%				0,46%	0,86%	
Loans / Total Assets	18,73%	26,06%	38,93%	46,35%				45,07%	46,45%	
Provisions / Gross Loans	0,20%	0,63%	0,61%	0,47%				0,31%	0,44%	
ROA	1,21%	1,06%	1,11%	0,33%				0,57%	0,00%	
*ROA Adjusted	_	-	1,24%	-				-	-	
ROE	11,30%	14,17%	15,79%	5,82%				9,57%	0,06%	
*ROE Adjusted	-	-	17,62%	-			, , , , , , , , , , , , , , , , , , ,	-	-	
Cost / Income	31,66%	43,02%	48,54%	59,70%			/	59,70%	83,43%	
**Cost / Income Adjusted	-	-	_	53,30%				-	74,25%	

<sup>\*</sup> Adjusted figures exclude the extraordinary reserves taxation, which amounted to 15.97 million Euros

<sup>\*\* (</sup>a) Period 2007, adjusted figures exclude the one off provision expense, due to personnel legal demands, amounted to 16.05 million Euros (12/2007) (b) Period 1/1-30/9/2008, adjusted figures includes the one off expense, due to voluntary retirement of initials 81 employees, amounted to 8.57 million Euros Note: Ratios calculated on ending balances

## **Income Statement Highlights**

	Dec-04	Dec-05	Dec-06	Dec-07	% growth '04-05	% growth '05-06	% growth '06-07	Sep-07	Sep-08	% growth '07-'08
Net Interest Income	241,66	242,28	253,57	294,37	0,26%	4,66%	16,09%	215,42	236,17	9,63%
Net fee and commission income	1,84	3,53	24,81	11,26	92,05%	603,42%	(54,61%)	8,11	9,79	20,73%
Trading income	(7,81)	30,32	126,40	(17,36)	488,27%	316,93%	(113,73%)	26,00	(65,53)	(352,05%)
Dividend income	7,88	5,11	4,66	4,14	(35,24%)	(8,81%)	(11,12%)	3,92	5,29	34,91%
Other operating income	13,25	15,15	2,68	1,04	14,37%	(47,91%)	(61,01%)	0,63	1,88	196,24%
Total operating income	256,82	296,39	412,12	293,45	15,40%	40,81%	(28,79%)	254,09	187,60	(26,17%)
*Personnel expenses	47,51	56,27	84,72	101,08	18,45%	50,55%	19,32%	68,36	73,20	7,07%
Administrative expenses	26,82	52,90	85,19	99,31	97,26%	61,04%	16,59%	74,28	71,13	(4,25%)
Depreciation	4,79	6,18	9,14	10,18	29,04%	47,75%	11,44%	7,46	8,06	8,07%
Other operating expenses	2,18	12,15	23,55	3,91	456,33%	93,89%	(83,38%)	1,58	4,14	161,84%
Operating expenses	81,30	127,50	202,59	214,49	56,83%	58,90%	5,88%	151,69	156,52	3,19%
Provisions for loan losses	3,99	18,91	24,06	28,71	374,25%	54,81%	19,33%	18,45	29,08	57,62%
Share profit/(loss) from associates	0,12	0,09	0,03	-	(31,11%)	(66,59%)	-	-	-	1 1 1 1 1 1 1 1 1 1 1 1 1 1 1 1 1 1 1
Extraordinary Income Tax (on Reserves)	-	-	15,97	-	-	-	-	-	-	100
Regular Income Tax	39,54	27,34	32,30	6,80	(30,85%)	18,14%	(78,95%)	10,20	1,60	(84,28%)
Net income	131,87	122,55	137,17	43,45	(7,07%)	11,93%	(68,33%)	73,75	0,40	(99,46%)
Earnings Per Share	0,80	0,74	0,97	0,31	(7,50%)	31,08%	(68,33%)	0,52	0,00	(99,46%)
**Earnings Per Share Adjusted	-	-	1,08	-	-	-	-	-	-	
Nominal Tax Rate	35,00%	32,00%	29,00%	25,00%				29,00%	25,00%	
Effective Tax Rate	23,05%	18,23%	26,02%	13,53%			/	12,15%	-	The state of the s
**Effective Tax Rate Adjusted		-	17,41%	-				-	_	

<sup>\* (</sup>a) Period 2007, includes the one off provision expense, due to personnel legal demands, amounted to 16.05 million Euros (b) Period 1/1 – 30/9/2008, includes the one off expense, due to voluntary retirement of initials 81 employees, amounted to 8.57 million Euros

<sup>\*\*</sup> Adjusted figures exclude the extraordinary reserves taxation, which amounted to 15.97 million Euros

## **Balance Sheet Highlights**

	Dec-04	Dec-05	Dec-06	Dec-07	% growth '04-'05	% growth '05-'06	% growth '06-'07	Sep-07	Sep-08	% growth '07-'08
Assets										120
Cash and balances with CB	121,31	191,27	148,86	129,34	57,67%	(22,17%)	(13,12%)	179,03	46,25	(74,17%)
Claims on credit institutions	2.318,60	1.249,26	757,87	2.584,42	(46,12%)	(39,33%)	241,01%	2.021,35	2.571,39	27,21%
oans, (net of provisions)	2.043,55	3.013,30	4.802,78	6.023,51	47,45%	59,39%	25,42%	5.806,27	6.447,63	11,05%
Derivative Investments	-	0,81	11,76	23,00	-	1351,50%	95,57%	24,73	27,30	10,40%
Trading portfolio	1.280,29	1.593,12	1.616,36	904,59	24,43%	1,46%	(44,04%)	1.105,39	1.124,96	1,77%
Available for sale	4.282,23	4.618,91	4.097,04	3.121,33	7,86%	(11,30%)	(23,81%)	3.282,40	2.280,28	(30,53%)
Held to maturity	493,56	491,87	490,18	-	(0,34%)	(0,34%)	-	245,67	1.105,27	349,90%
Property, plant and equipment	102,47	110,75	111,72	112,57	8,08%	0,81%	0,76%	110,93	111,98	0,94%
Deferred tax as sets	33,64	36,22	32,00	49,14	7,69%	(15,19%)	53,56%	50,46	72,46	43,60%
ntangible assets	4,82	10,97	11,36	10,29	127,54%	3,54%	(9,45%)	10,76	11,64	8,21%
Other assets	232,20	248,10	229,19	224,18	6,85%	3,71%	(2,19%)	216,04	334,47	54,82%
Cotal assets	10.912,67	11.564,59	12.309,13	13.182,36	5,97%	6,68%	7,09%	13.053,04	14.133,63	8,28%
iabilities										
Oue to credit institutions	-	-	500,00	1.038,03	-	-	107,61%	380,00	2.427,08	538,70%
Oue to customers	9.275,03	9.953,84	10.725,96	11.155,69	7,32%	7,76%	4,01%	11.148,78	10.834,28	(2,82%)
Derivative instruments	72,52	66,63	2,46	5,44	(8,13%)	(96,31%)	121,23%	6,64	18,26	174,93%
Deferred tax liabilities	188,25	67,74	38,40	11,74	(64,02%)	(43,32%)	(69,43%)	19,47	11,48	(41,03%)
Other liabilities	209,41	611,46	172,89	224,44	192,00%	(67,22%)	29,82%	726,89	216,01	(70,28%)
Shareholders' equity	1.167,46	864,93	868,88	746,44	(25,91%)	(0,46%)	(14,09%)	770,69	625,94	(18,78%)
Minority Interest	-	-	0,54	0,59	-	-	9,20%	0,56	0,59	5,19%
Total equity and liabilities	10.912,67	11.564,59	12.309,13	13.182,36	5,97%	6,68%	7,09%	13.053,04	14.133,63	8,28%

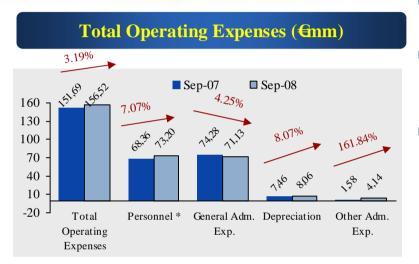
## **Robust Recurring Revenue Growth**







## **Containment of Costs (excluding the one-offs)**



- Total operating expenses (excluding provisions for bad debts), increased by 3,19%
- n Personnel expenses increase due to the Personnel voluntary retirement of initials 81 employees amounted 8,57 mil. Euros
- n General Administrative expenses decreased by 4,25%, reflecting the continuous effort.

#### \* Personnel Expenses (\(\cappa\)m)

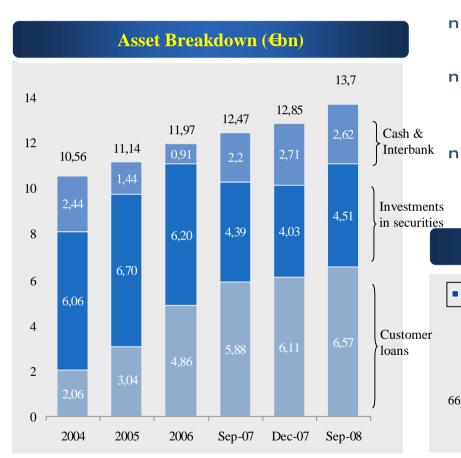


#### G & Other Adm. Expenses (€mm)



<sup>\*</sup> For the year 2007 the Bank has made provision for pending legal demand of employees, emerged during the third quarter of 2007, amounted 16.05 million Euros. For the year 2008 the Bank recognized the one-off expense, due to voluntary retirement of initials 81 employees, amounted to 8,57 million Euross

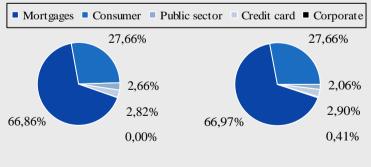
## **Asset Development in Banking Activities**



#### Asset Side restructure continues

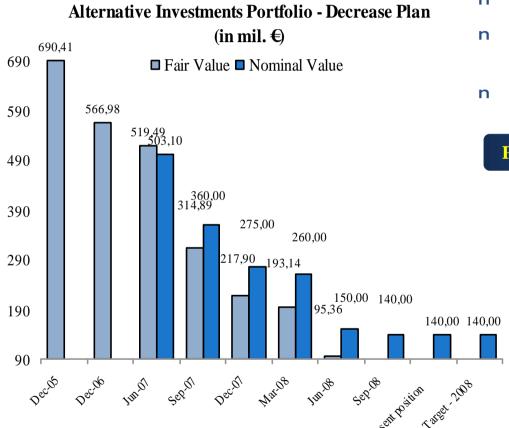
- n Customer Loans increased by 7,45%, from December 31, 2007 and 11,60% from 3<sup>rd</sup> Q, 2007
- Investment in securities increased by 12,04%, from December 31, 2007, by placing liquidity in liquid Assets and increased by 2,80% from 3<sup>rd</sup> Q 2007
- n Cash & Interbank decreased by 3,54% from December 31, 2007

#### **Gross loan portfolio segmentation (%)**



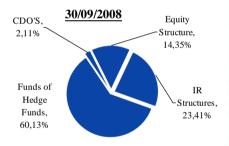
Dec-2007 : €6,110.36 mm Sep -2008 : €6,565.45 mm

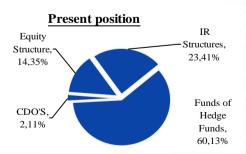
# **Alternative Investments Portfolio – Decrease Strategy** (in fair values)



- n Acceleration of the decreasing strategy
- n Extensive diversification to first class banks issuers
- n 37.76% of capital guarantees in fair values

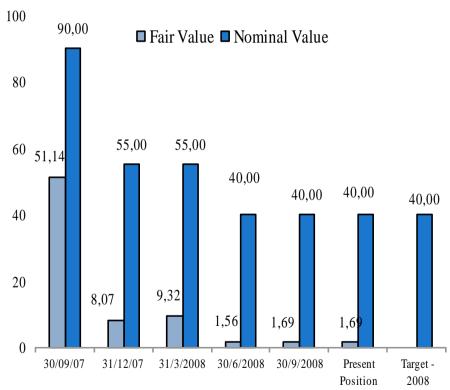
#### Portfolio Breakdown (in fair values)





# CDO's Investments Sub-Portfolio – Decrease Strategy (in fair values)

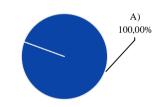
# CDO's Sub-portfolio - Decrease Plan (in mil. €)



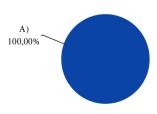
- n Acceleration of the decreasing strategy
- n Valuations in fair values

#### CDO's Breakdown (in fair values)

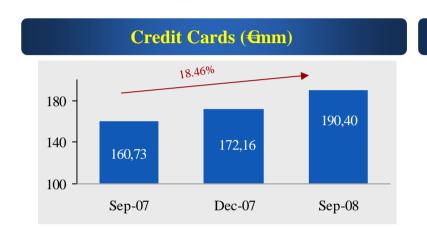
#### 30/09/2008



#### **Present position**

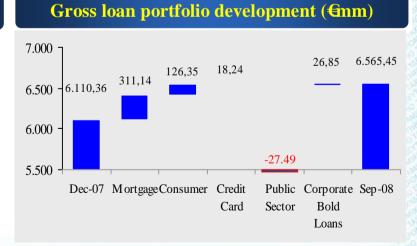


## **Loan Portfolio Development \***

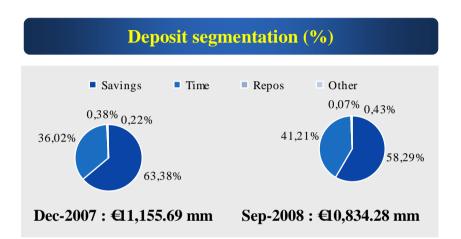




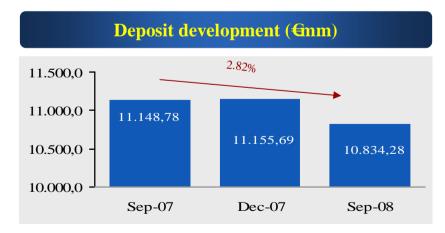


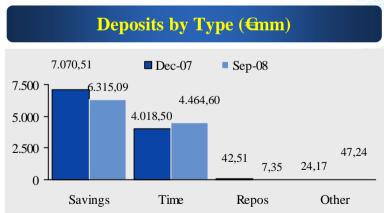


## **Deposit Base Remains Solid**



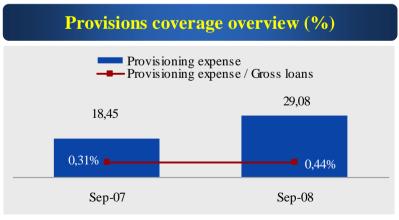
- Deposits substantially decreased by 2,88%, up to 10,834.28 mil Euro as of September 30, 2008 from 11,155.69 mil Euro, as of December 31, 2007
- n Approximately 2.8 million active accounts
- n Establishment of scaling rates to the saving deposits





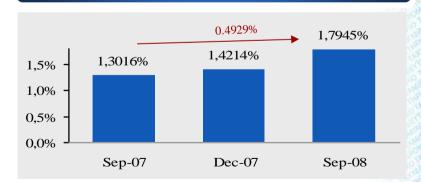
## **Strong Asset Quality**



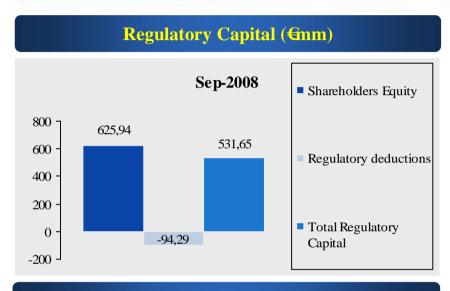


- n Hellenic Postbank has very low NPL levels with NPL ratio of 0.86% as of September 30, 2008
- n Excessive accumulated provisions with NPL coverage ratio at 209%
- n Provisions are calculated according to the BOG regulations for the minimum reserve requirements (temporary recognition of delayed collections of preapproved loans instalments, during migration to our IT system-PROFITS).

#### **Accumulated provisions coverage overview (%)**

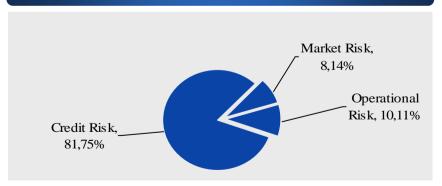


## **Sufficient Capital Base (to fund future growth)**



- n Capital adequacy ratio approximately at 8,53% as of September 30, 2008.
- n Deductions from shareholders equity represents:
  - n AFS portfolio reserve
  - n Intangible fixed Assets
  - Bank of Attica participation
  - n Dividends payable
- n No non-equity instruments in capital





## **Expanding products - palette**

From mortgage loans for civil servants to a palette of mortgage and pre-approved consumer loans offering, complemented by traditional consumer finance and card products

#### Mortgage loans

- n Improved product functionality
  - n Longer tenor introduced up to 40 years
  - n First 3 year grace period (interest only) mortgage loan introduced
  - n Home equity / debt consolidation products
  - n Fixed / floating interest rates
  - n Final approval time shortened to 1 month
- n Successfully branded products
- n Currently exclusively distributed through own branch network and Hellenic Post Office (ELTA)

#### **Consumer loans**

- n Typical consumer finance product offering
- n Rates starting from 8.65% (floating rates) and tenors ranging from 1 to 10 years
- n Seasonally branded product offerings
- n Cautious initial expansion to be followed by more active marketing
- n No alternative channels used (except ELTA)

#### Pre-approved consumer loans to civil servants

- n Unique product offering on the basis of PSB relationships with other public sector organisations
- n Credit line from €3.000 to €30.000 secured through equal instalments deducted by employer directly from payroll (monthly instalments)
- n Framework agreement signed with 1,800 organisations
  - n Low penetration levels (35%)
  - n 185,000 loans outstanding approximately
- n Interest rates from 6.90% and tenor ranging from 2 to 10 years

#### **Credit Card offering**


- n Member of VISA International
- n MasterCard
- n Flagship Hellenic Postbank Classic and Hellenic Postbank Gold products
- Annual membership fee and attractive interest rates, from 9,75% to 17,50%
- n Balance transfer functionality
- n Acquiring POS infrastructure through FirstData Co.
- n Direct marketing channel is the biggest contributor to new cards origination



## **Unique Synergy with the Hellenic Post**

- n Historical relationship with Hellenic Post Office, formalised through comprehensive exclusive agreement, entered into 2001
  - n Lately expanded up to 2021, subject to renewal
  - n Governs personnel issues, branches layout, commission fees and charges, exclusivity
- n Historical focus on deposit acceptance through Hellenic Post's 850 branches and distributors as well
  - Hellenic Postbank's expanded product offering in lending activities. This present moment 308 branches provide loan services. achiving the 2007 year end target.
- n Cooperation strengthened through crossshareholding of 10% in each company effected in April 2006 (sale of existing shares by the Hellenic Republic)

## Cross-shareholding establishment<sup>1</sup>



- n Nowadays 43 ATMs operate in different Hellenic Post branches
- The design of the interface between the IT of Hellenic Postbank and Hellenic Post has been completed and is currently in the implementation phase. The roll out of the first pilot branches started at the end of June 2007 and up to now have been connected 207 Hellenic Post branches. The plan until the mid of 2009, arises the connection target, up to 400-450 branches (75% of the business approximately)
- A "shop in the shop" plan is going to be implemented during 2008-2009, by creating separate spaces of the Hellenic Postbank into 200-300 Hellenic Post branches.

<sup>&</sup>lt;sup>1</sup> Ownership structure prior to PSB IPO

## **Human Resources Update**

## Headcount will be strengthened with hiring of significant new entry level personnel

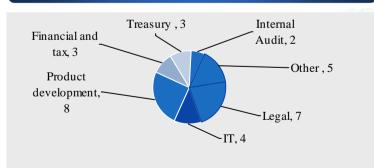
- n A first group of 134 new employees join the bank during December 2006 and January 2007.
- n A second group of 399 banking experienced new employees join the bank, as a result of an Hellenic Postbank competition procedure.
- n A third group of 80 runners-up from competition procedure also hired plus 20 for IT and 12 for security dept.
- n New hires (university graduates) to be allocated in certain support functions currently outsourced and man branch network.
- n New hires to replace natural attrition of existing personnel that has staggered departures over the following years.
- n 1.09% of company shares were allocated to Personnel (became shareholder) through a private placement with a 10% discount on the IPO price.
- n Cost potential save, upon the new hires by replacing the outsourcing personnel
- n 1,366,212 new shares were allocated to personnel, through a stock option plan capital increase.
- n 14 Senior management incomers
- n Voluntary retirement of initials 81 employees
- n Voluntary transfer of 72 employees back to other public Sector Companies (without cost)

## Facilitated by the hiring of seasoned retail banking executives

- n Experienced executive consultants have been hired within the restriction of previous operating framework to man critical business and support operations.
- n Executives hired with extended banking sector experience or higher education.

# Planned new hires as a replacement of the existing outsourcing 745 Dec - 2006 Jan - 2007 During 2007 During 2008 Total

#### **Executive consultants by function**



# New IT system (s) (in operation) have extended functionality allowing for more efficient operations

#### **Core banking system – PROFITS**

- n Full management of customers and products (lending, deposit, transfers, etc.)
- n Accounting and general ledger
- n MIS, budgeting and cost allocation (on a development stage)
- n Support systems
- n Interface with interbanking and international systems / networks
  - n Handling of transactions originated from Post Office( on a development stage)
  - n DIAS (National Interbanking and Clearing House)
  - n SWIFT
  - n FirstData (Cards and ATM process system)

#### **Dealing room – BTS VISION**

- n Full support for Front Middle and Back Office operations, connected to PROFITS
- n Real time connection to Reuters RT, SWIFT capabilities

## Cost Control System (on a development stage)

- n Cost allocation unit
- n General and analytical ledger
- n Payments have sufficient budget authority and prior verification
- n Actual versus budgeted cost follow up

#### **Payroll and HR Management System**

- n Full payroll and employees records
- n Training and development schedules
- n Performance assessment

#### **Help Desk System**

n Remedy Help Desk System supporting the Hellenic Postbank's PROFITS users

Technical infrastructure (central systems, LAN infrastructure, communications network, new IT building) has been installed and fully operational

## **Hellenic Post Bank Strategy**

## Hellenic Post Bank: targeting growth and profitability

## **Identifying the potential**

## No Wide distribution network with 143 self owned branches

- n 181 ATM service point network
- n Additional 840 sales points through Hellenic Post branches
- n Large depositor client base
- n Historical position in mortgage lending
- n High liquidity
- n Strong capital / low cost base
- n New integrated IT whole banking system
- n 1.661 people out of which 128 with post-graduate degrees and 495 with graduate degrees

## Preparing infrastructure to capture it

- Asset side composition restructuring, in favor of retail loans portfolio growth and liquidity
- n Enriching product palette with simple, honest and profitable products
- n Investment portfolio risk decrease
- n Strengthening of the relationship with Hellenic Post
- n Exploitation of the strong customer base in cross selling activities
- n Support the new brand name recognition through effective advertisement campaigns
- n Full implementation of the new integrated banking IT system
- n Risk Management System establishment (in 2008)
- n Cost Control System establishment (in 2008-2009)
- n Continuous personnel training and motivation
- n Lateral hires of senior executives
- n Gradual replacement of 399+80 (runnersup)+20(IT)+12(Security) outsourced personnel with permanent employees (completed in 2008)
- n Capital structure optimization
- n In cooperation with known brand names products
- n Reorganization of internal procedures (in 2008)
- n Full compliance to the regulatory environment
- Organization chart improvement (completed in 2008)

## **Targeting future**

- n Retail loan portfolio growth
- n Establishment of cross selling activity
- n Effective liquidity management
- n Increase of client base penetration
- n Increase market share both in deposits and loans
- n Achieving recurring business profitability
- n Maintain sufficient liquidity
- Introduce of new banking business areas

## **Hellenic Post Bank Strategy**

## **Supporting Business Plan Realization**

#### **Targeting**

#### **Maintain cost leadership**

#### Diversification of income

#### Real asset growth

§ Increase loans / deposits ratio

§ Mortgages driving portfolio growth

**§Decrease of Investments portfolio and risks** 

§ Declining share of investment driven trading income

§ Growing NII and fee income

§Effective liquidity management

**§Cost Control** 

**§Stable cost / income ratio** 

§ Managed credit costs through controlled credit expansion

§ High profitability from the recurring activities

§ Continuing growth from product expansion through our own and Post Office network utilization

## **Share's Information**

## **Stock Data**

Shares outstanding	142,232,982			
Price (28/11/2008)	5.42 Euro			
Market capitalization	770.90 mil. Euro			

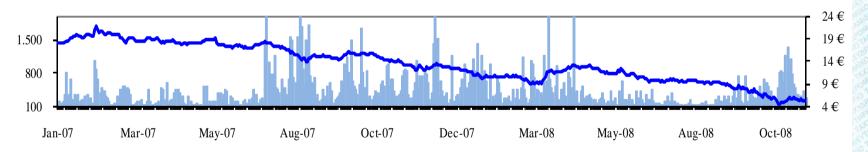
Performance (from 06/06/2006) -49.84%

(including dividends given)

## **Postbank Shareholder Structure**

n	Greek State	34.04%
n	<b>Greek Post Office</b>	9.95%
n	<b>Greek Institutions</b>	19.31%
n	Foreign Institutions	9.34%
n	Other Individuals	26.15%
n	Own Shares	1.21%

## **Hellenic Postbank Stock Performance**




Stock Symbols				
ATHEX	TT			
Bloomberg	GPSr.AT			
Reuters	TT GA			

## **Share's Information**

## **IPO** details

<b>Key offering terms</b>	Comments
Issuer	n Hellenic Postbank
Seller	n Greek Government (Hellenic Republic)
Listing	n Athens Stock Exchange
Distribution	n Global institutional offer under Reg S
	n Offering to QIBS in the US under Rule 144A
	n Domestic retail offering
Structure	n Sale of secondary shares equal to 30.00% of market cap.
	n Secondary greenshoe issue of up to 3.60% of market cap. (up to 12.00% of the offer size)
	n Employee offering of secondary shares equal to 1.24% of market cap.
	n Sale of secondary shares equal to 10.00% of market cap to the Hellenic Post Office (ELTA) pre-IPO to strengthen exclusive product distribution agreement
Shares	n Ordinary shares
Lock-up	n 180 days for Hellenic Republic, Hellenic Postbank and Hellenic Post Office (ELTA)
Use of proceeds	n Part of Hellenic Republic Privatisation programme
	n Proceeds will be used to repay Government debt
Pricing Date	n May 26, 2006
International Bookrunners	n JPMorgan, Goldman Sachs
Local Bookrunners	n National Bank of Greece, Piraeus Bank

#### Ownership structure—pre and post IPO





Note: ELTA is owned by Hellenic Republic

## **Contacts**

Mr. Angelos Philippidis

**Chairman of the Board of Directors** 

Tel: (+30) 210 3231177

Email: chairman office@ttbank.gr

Mr. George Xifaras

**Financial and Operations General Manager** 

Tel: (+30) 210 3704919

Email: g.xifaras@ttbank.gr

**Mr Theodoros Efthys** 

**Deputy Treasurer** 

Tel: (+30) 210 3704295

Email: tefthys1@bloomberg.net

HELLENIC POSTBANK S.A.

2-6 PESMAZOGLOU STR.

Athens, 101 75, Greece

Tel. : (+30) 210 3704000

Fax: (+30) 210 3704107, (+30) 210 3704455

Website: www.ttbank.gr